

Email: prepaid@nusco.co.za 8am-4pm weekdays WhatsApp/Signal/Telegram: 076 724 2328 6am-10pm

PREPAID METER INSTRUCTIONS:

Where to buy:

Shoprite, Checkers Pick & Pay, Easy pay, Boxer Stores, FNB ATM, ATM Cash express.
Online Banking (FNB, STB, Capitec, Nedbank).

www.nusco.co.za www.easypay.co.oza

www.ontec.co.za SNAPSCAN

How to Buy Electricity:

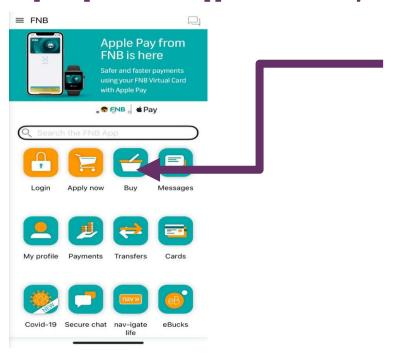
Use your **meter number** (11-digits e.g. 07142500912) to purchase electricity at any of the above options and you will receive a **20-digit number** on your slip which you must punch into the keypad.

FNB ATM purchase or ATM cash express: (Don't have to be a bank Client)

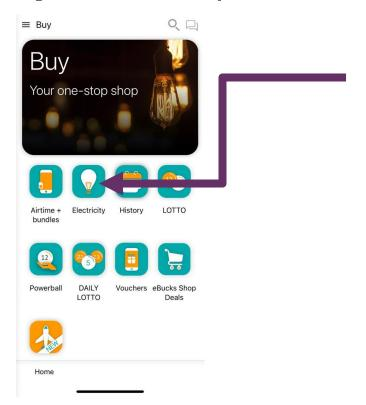
- Step 1: Take your meter card or the meter number with you.
- Step 2: Please select pre-paid and then ESKOM prepaid.
- Step 3: Enter meter number.
- Step 4: Select the amount wanting to purchase.
- Step 5: And receive 20-digit token.
- Step 6: Type token into your keypad.

FNB App purchases:

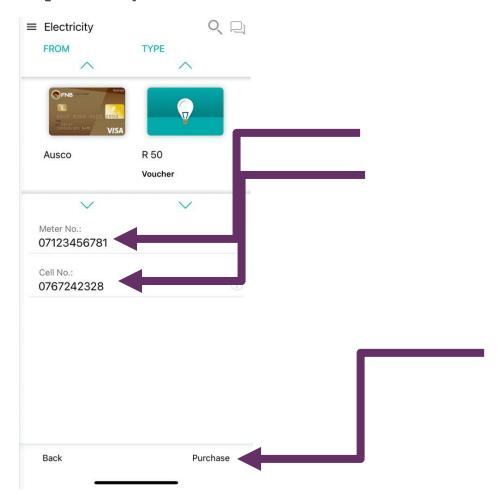
Step 1: Open the FNB App and Select "Buy".



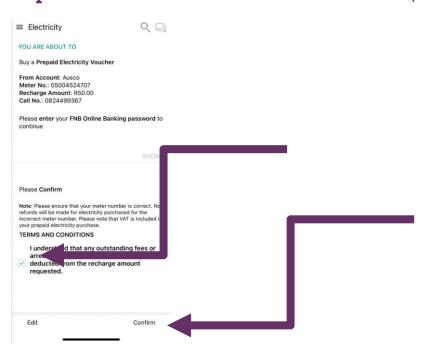
Step 2: Select "Electricity".




Step 3: Enter your meter no. and Cell no. and select "Purchase".



Step 4: Tick the T's and C's and select Confirm (Also require Password, if not logged in already).



Step 5: You receive a slip with the 20-digit token to type into your prepaid meter.



How to get your meter nr. on the keypad:

Press i000 and i024 this will give you two codes which you combine for the meter number e.g.

1000 = 071_____ 2 1024 = ___4 2 5 0 0 9 1 _ Meter number: 07142500912